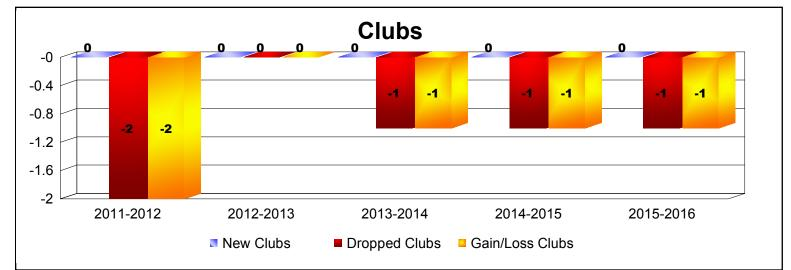
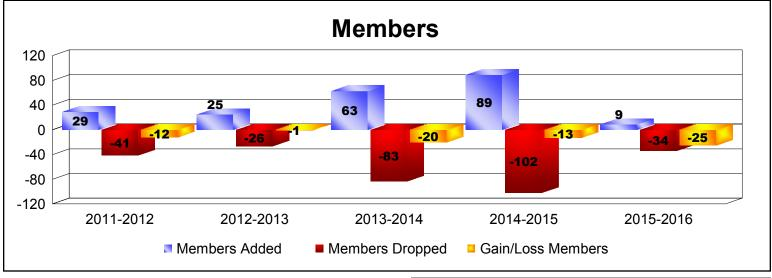
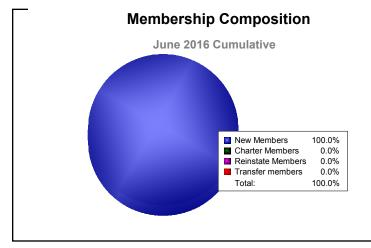
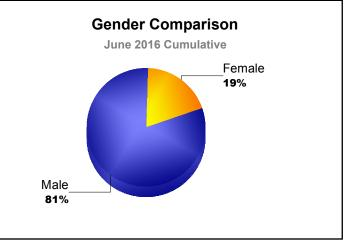
District 105 I NORTHERN IRELAND

Year	New Clubs	Dropped Clubs	Gain/ Loss Clubs	New Members	Charter Members	Reinstate Members	Transfer Members	Total Member Added	Total Members Dropped	Gain/ Loss Members
2011-2012	0	-2	-2	28	0	1	0	29	-41	-12
2012-2013	0	0	0	23	0	2	0	25	-26	-1
2013-2014	0	-1	-1	16	3	43	1	63	-83	-20
2014-2015	0	-1	-1	16	2	70	1	89	-102	-13
2015-2016	0	-1	-1	9	0	0	0	9	-34	-25
Average	0	-1	-1	18	1	23	0	43	-57	-14









District 105 I REPUBLIC OF IRELAND

Year	New Clubs	Dropped Clubs	Gain/ Loss Clubs	New Members	Charter Members	Reinstate Members	Transfer Members	Total Member Added	Total Members Dropped	Gain/ Loss Members
2011-2012	0	-3	-3	158	0	2	1	161	-246	-85
2012-2013	2	-1	1	163	68	3	1	235	-198	37
2013-2014	1	-1	0	166	24	12	1	203	-240	-37
2014-2015	1	-2	-1	135	55	48	2	240	-297	-57
2015-2016	0	0	0	115	3	10	1	129	-178	-49
Average	1	-1	-1	147	30	15	1	194	-232	-38

